GENDER PAY GAP 2020 - 21



PRODUCED BY DATAPLAN PAYROLL LIMITED

PAY DATA 📑

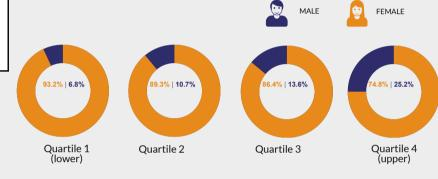


DIFFERENCE IN HOURLY RATE

| MEAN | MEDIAN |
|--------------------------------|-------------------------------|
| Women's mean | Women's median |
| hourly rate is | hourly rate is |
| 28.6% lower than | 37.4% lower than |
| men's | men's |
| In other words, when | In other words, when |
| comparing mean hourly | comparing median hourly |
| rates, women earn 71.4p | rates, women earn |
| for every £1 men earn | 62.6p for every £1 men |

PAY QUARTILES

The graphic across shows the gender distribution at The Gateway Learning Community Trust when colleagues are placed into four equally sized quartiles based on pay






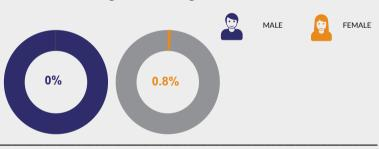
DIFFERENCE IN BONUS PAY

earn

| MEAN | MEDIAN |
|-------------------------|-------------------------|
| Women's mean bonus | Women's median |
| pay is | bonus pay is |
| 100% higher than | 100% higher than |
| men's | men's |



The graphic across shows the proportion of male and female colleagues receiving a bonus.



A message from **Kevin Sadler**, CEO of The Gateway Learning Community Trust

The Gateway Learning Community Trust ensures that our job roles are evaluated to ensure fair pay in each role and we advertise each job with no gender bias.

However across the organisation, we are aware that the majority of support roles [including, learning support, administration, catering and cleaning staff] which generally command lower salaries than teachers, are mainly female. This accounts for the gender pay gap. Of the top 20 highest paid roles within the GLC, 13 are held by female employees.

K Sadler

Kevin Sadler | CEO | The Gateway Learning Community Trust

We confirm the data reported is accurate. In accordance with the Equality Act 2010 (Gender Pay Gap Information) Regulations 2017, The Gateway Learning Community Trust is required to carry out Gender Pay Gap Reporting